

NSK Linear Guide[™]


Roller Guides with highly dustproof V1 seals and V1 bottom seals

Equipped with highly dustproof V1 seals and V1 bottom seals which improve dustproof performance of the Roller Guide RA series and, in combination with the lubrication unit NSK K1TM, help extend the operating life of machine tools.





Patent pending



Roller Guide RA series has built up a solid record in machine tool applications. Now, we have developed a highly dustproof V1 seal and V1 bottom seal to be used with RA Series. Their excellent dustproof performance helps extend the operating life of roller guides in contaminated environments.

Expansion of the Series

Highly dustproof V1 seal (end seal)

For RA25, 30, 35, 45, 55 and 65 (to be installed in place of standard end seal)

Features

■ Highly dustproof performance

Highly dustproof performance and low frictional resistance have been achieved by optimizing the seal lip shape and contact.

■ Maintains highly dustproof performance for a long period

By using a seal material with high abrasion resistance (one-fifth the abrasion of the conventional material in ASTM D1044 taper test), dustproof performance is maintained for a long period of time.

New product

Highly dustproof V1 bottom seal

For RA35, 45, 55 and 65 (to be fitted to the outside of the standard bottom seal)

Features

With the same lip shape as the highly dustproof V1 seal and made with the same material, the V1 bottom seal maintains highly dustproof performance over a long period of time. Foreign matters often enter the slide when it is in certain installation arrangements. By covering the whole bottom base of the slide, the risk of this is substantially reduced. Generally, the V1 bottom seal is used with the highly dustproof V1 seal.

Protector

For RA25, 30, 35, 45, 55 and 65 (to be installed outside the highly dustproof V1 seal)

Features

Steel plate installed to the outside of the highly dustproof V1 seal. Eliminate large foreign matters and protects the V1 seal from hot and hard contaminations.

Rail mounting hole cap

For RA25, 30, 35, 45, 55 and 65

Features

The risk of foreign matter invasion increases when foreign matters accumulate in rail mounting bolt holes. The cap suppresses such accumulations in rail mounting bolt holes, thereby preventing contamination ingress in the slide. The top surface of the rail mounting hole cap is now flatter and more resistant to sinking in response to external force. When a highly dustproof V1 seal is selected, rail mounting hole caps will be supplied with it unless otherwise instructed.

Features

NSK K1 is made of porous resin that contains a large amount of lubrication oil. When

Highly dustproof V1 seal



Part of the shape has been

improved.

moved in contact with the raceway surface, it supplies fresh lubrication oil to the raceway surface.

Replenishing lubricants, such as grease, is vital for linear guides. In contaminated environments, foreign particles absorb lubricants and lubrication deteriorates.

Lubrication support by NSK K1 improves durability of linear guides. We recommend using NSK K1 with the highly dustproof V1 seal, except when automatic lubricator is used.

NSK K1[™] Lubrication unit


For RA25, 30, 35, 45, 55 and 65

operating life and enhanced reliability.

Machine tool covers have became simpler and machined products more diversified. As a result, each component is more prone to exposure to foreign matters. NSK has developed highly

dustproof V1 seal and V1 bottom seal for Roller Guide RA series. Combined with other dustproof

options (rail mounting hole cap, rail cover, protector) and NSK K1[™], roller guides have a longer



(standard) Bottom seal (standard)

Inner seal

Seal cover | Highly dustproof

Highly dustproof V1 bottom seal

Rail cover

For RA25, 30, 35, 45, 55 and 65

Features

A cover for the top surface of rails is available to eliminate foreign matters accumulating in the rail mounting bolt holes. This ensures optimum dustproof performance of the highly dustproof V1 seal.

Rail cover



1 NSK

NSK advanced dustproof technology

The highly dustproof V1 seal and V1 bottom seal prevent foreign matters from getting into the slide, resulting in a longer operating life for roller guides.


*Acceleration tests shown below were conducted to demonstrate the performance of the seals. Please note that seal performance and durability depends on types of foreign matters and lubrication condition.

Significant durability improvement with new seal lip material

Wear resistance of the seal is important to maintain seal performance. The seal lips of the highly dustproof V1 seal and V1 bottom seal are made with materials with excellent wear resistance.

Wear resistance, together with the optimized shape of the seal lip, greatly improves seal lip durability.

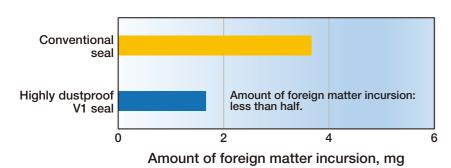
Evaluation method	Check lip condition after a run with unlubricated seal
Sample	RA35 (with a rail cover)
Condition	Travel speed: 30 m/min Travel distance: 40 km
Lubrication	No lubrication (on the seal)



The highly dustproof V1 seal eliminates foreign matters to less than half


Minute foreign matters enter the slide, prevent roller circulation and reduce the operating life of the roller guide. By installing the highly dustproof V1 seal, the amount of foreign matters entering slide has been reduced to less than half.

Evaluation method	Apply foreign matters on rail and measure how many of them entered into slide after passing the seal.
Sample	RA35 (with rail mounting hole caps)
Condition	10 cycles at the travel speed of 1 m/min (stroke: 150 mm)
Lubrication	Grease mixed with graphite powder (average grain size: 37 µm) (grease and foreign matter weight ratio: 10:3)





Before passage (Heavily contaminated with foreign matter)

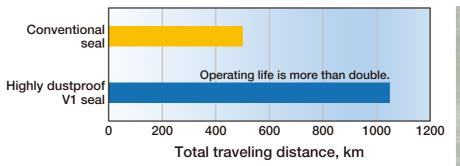


After passage (Foreign matter has been scraped off)

The highly dustproof V1 seal more than doubles the operating life.

Foreign matter such as graphite and wooden chips absorb lubrication oil and thus negatively affect the operating life of roller guides. By installing highly dustproof V1 seal, the operating life of roller guides has more than doubled compared to conventional seals.

Evaluation method	Install the seal to the roller guide in an environment contaminated with foreign matter, and check the total traveling distance.
Sample	RA35 (with rail mounting hole caps)
Travel speed	60 m/min.
Lubrication	AS2 Grease + NSK K1 lubrication unit
Foreign matter	Graphite powder (average grain size: 37 μm)



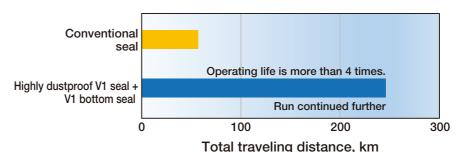


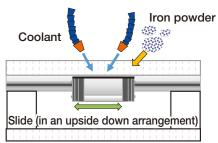
Graphite powder

Highly dustproof V1 seal and V1 bottom seal have more than 4 times longer life in upside down arrangement

In certain installation arrangements of the roller guides (installing on a ceiling, hanging on a wall), foreign matter can enter from the bottom face of the slide. By installing the highly dustproof V1 seal and V1 bottom seal, foreign matter ingress is substantially reduced and the operating life is more than quadrupled compared to conventional seals.

Evaluation method	Install the seals to the roller guide in an environment contaminated with foreign matter, and check the total traveling distance.
Sample	RA35 (with rail mounting hole caps)
Condition	Travel speed 30 m/min., stroke: 300 mm
Lubrication	AS2 Grease + NSK K1 lubrication unit
Foreign matter	[Coolant 0.2 liter + iron powder/day Iron powder grain size: 150 µm or below At the start of the test, the total amount for one month was added.







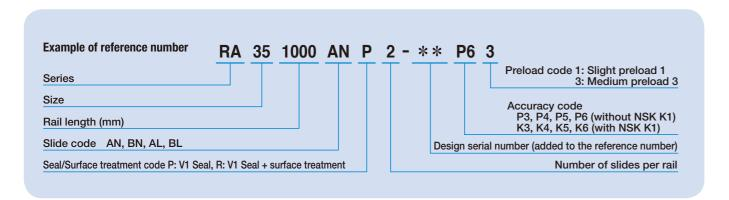
Fitted with highly dustproof V1 bottom seal

Use of linear guides in a contaminated environment

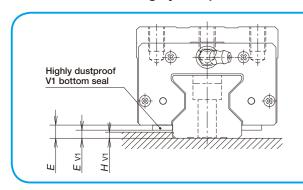
- (1) Using a linear guide in a contaminated environment has serious effects on lubrication condition and durability of the linear guide. We recommend evaluation tests with your specific application.
- (2) If use in a contaminated environment is expected, fill in the Technical Data Sheet for linear guides in contaminated environments. (Please consult NSK for the details of the Technical Data Sheet.)

Table of dimensions with highly dustproof V1 seal and V1 bottom seal

RA-AN (High-load type/Standard), RA-BN (Super high-load type/Long) RA-AL (High-load type/Standard), RA-BL (Super high-load type/Long)



Precautions about highly dustproof V1 bottom seal



Highly dustproof V1 bottom seal is installed on the bottom face of the slide. Pay attention to possible interference with 'shoulder' set up on the machine base.

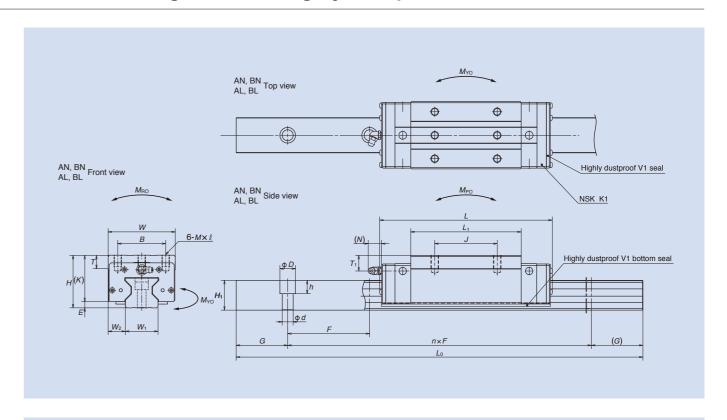
	RA35	RA45	RA55	RA65
Shoulder height H _{V1}	3	4.5	5.5	9.5
Slide bottom face height E _{V1}	min. 3.7	min. 5.2	min. 6.2	min. 10.2
Slide main body bottom face height E	6.5	8	9	13

			Assembl	V							Slide							
		Height		,	Width	2	²⁾ Length <u>/</u>			Mountir	ng hole				Grea	se fitting		
Mode	l No.																	
		Н	Ε	W ₂	W	[Standard]	[V1+K1]	[V1]	В	J	M x Pitch x ℓ	L ₁	K	T	Holesize	T ₁	N	
	AN	40				97.5	111.3	101.3		35		65.5	35			10		
RA25	AL	36	5	12.5	48	37.0	111.0	101.0	35		M6x1x9	M6x1x0	00.0	31	12	M6×0.75	6	11
117120	BN	40		12.0		115.5	129.3	119.3	00	50	Wildering	83.5	35	'-	100-0.70	10		
	BL	36				110.0	120.0	110.0		00		00.0	31			6		
	AN	45				110.8	126.8	114.8		40		74	38.5			10		
RA30	AL	42	6.5	16	60		12010		40		M8×1.25×11		35.5	14	M6×0.75	7	11	
	BN	45	0.0			135.4	151.4	139.4		60		98.6	38.5			10		
	BL	42					.0					00.0	35.5			7		
	AN	55		6.5 18		123.8	140.8	127.8		50		83.2	48.5			15		
RA35	AL	48	¹⁾ 6.5		70	.2010	1 1010	.2.10	50		M8×1.25×12	00.2	41.5	15	M6×0.75	8	11	
1	BN	55	0.0			152	169	156		72		111.4	48.5			15		
	BL	48								41.5			8					
	AN	70				154	173.2	159.2		60	60	105.4	62			20		
RA45	AL	60	¹⁾ 8	20.5	86				60		M10x1 5x17	M10×1.5×17		52	17	Rc1/8	10	14
	BN	70				190	209.2	195.2		80		141.4	62			20		
	BL	60											52			10		
	AN	80				184	203.2	189.2		75		128	71			21		
RA55	RA55	70	¹⁾ 9	23.5	100				75		M12×1.75×18		61	18	Rc1/8	11	14	
RA55	BN	80				234	253.2	239.2		95		178	71		1101/0	21		
	BL	70											61			11		
RA65	AN	90	13	31.5	126	228.4	251.2	236.2	76	76 M16x2x20 M	155.4	77	22	Rc1/8	19	14		
	BN	90		00	3	302.5	325.3	310.3		120	2 20	229.5	77			19		

Notes 1) Height of the roller slide bottom face when bottom seal is installed is the dimension of highly dustproof V1 bottom seal when installed. Please refer to the precaution above.

2) Roller slide length L indicates the following. [V1+K1]: A V1 seal and an NSK K1 on each side of roller slide ends. [V1]: A V1 seal only on each side of roller slide ends.

Roller guide with highly dustproof V1 seal, V1 bottom seal



Highly dustproof V1 seal and V1 bottom seal are not available as a single item for slides.

*For details of the RA series, such as accuracy, preload, grease fitting, etc., please refer to NSK Precision Machine Components Catalog CAT. No. E3162 and Roller Guide RA Series Catalog CAT. No. E3328. For any other details, please consult NSK.

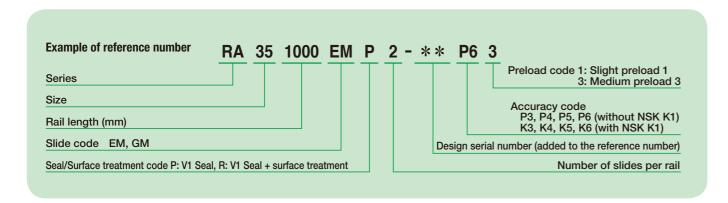
unit: mm

			Rail						Basic loa	ad rating				We	ight		
Width	Lloight	Pitch	Mounting bolt		Max.	⁴⁾ Dyr	amic	Static		Stati	c moment	(N·m)		Slide	Rail		
vviatri	Height	PILCII	hole	G	length	[50km]	[100km]	C ₀	MRO	M	' PO	M	1 YO	Silde	Hall		
W_1	H ₁	³⁾ F	d x D x h	(Reference)	L_{0max}	C ₅₀ (N)	C ₁₀₀ (N)	(N)		One slide	Two slides	One slide	Two slides	(kg)	(kg/m)		
						36 000	29 200	72 700	970	760	4 850	760	4 850	0.60			
23	24	30	7x11x9	20	3 900	30 000	29 200	72 700	310	700	4 000	700	4 000	0.45	3.4		
20	24	(60)	771173	20	3 300	43 500	35 400	92 900	1 240	1 240	7 200	1 240	7 200	0.91	0.4		
						40 000	00 400	32 300	1 240	1 240	7 200	1 240	7 200	0.80			
						47 800	38 900	93 500	1 670	1 140	7 100	1 140	7 100	1.0			
28	28	40	9x14x12	20	3 900	000		00 000					00	0.85	4.9		
		(80)				58 500	47 600	121 000	2 170	1 950	11 500	1 950	11 500	1.3			
														1.1			
								65 500	53 300	129 000	2 810	1 800	11 000	1 800	11 000	1.6	
34	31	40 (80)	9x14x12	20	3 900									1.2	6.8		
		(80)				82 900	67 400	175 000	3 810	3 250	17 800	3 250	17 800	2.1	-		
														1.7			
						114 000	92 800	229 000	6 180	4 080	24 000	4 080	24 000	3.0			
45	38	52.5 (105)	14×20×17	22.5	3 650									2.5 4.1	10.9		
		(100)				143 000	116 000	305 000	8 240	7 150	39 000	7 150	39 000	3.4			
														4.9			
		60				159 000	129 000	330 000	10 200	7 060	41 000	7 060	41 000	4.1	-		
53	43.5	(120)	16×23×20	30	3 600									6.7	14.6		
						207 000	168 000	462 000	14 300	13 600	72 000	13 600	72 000	5.7			
		75				259 000	210 000	504 000	19 200	12 700	78 500	12 700	78 500	9.3			
63	55	(150)	18×26×22	35	3 600	355 000	288 000	756 000	28 700	28 600	153 000	28 600	153 000	12.2	22.0		

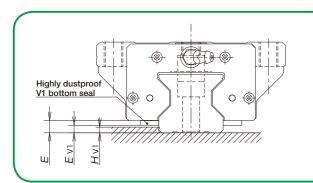
³⁾ Pitch of rail mounting bolt hole F has standard dimensions (without parentheses) and semi-standard dimensions (with parentheses). Please select one of them. If no selection is made, standard

⁴⁾ The basic load rating complies with ISO standards (ISO 14728-1, 14728-2). C_{50} : the basic dynamic load rating for 50 km rated fatigue life C_{100} : the basic dynamic load rating for 100 km rated fatigue

RA-EM (High-load type/Standard), RA-GM (Super high-load type/Long)



Precautions about highly dustproof V1 bottom seal

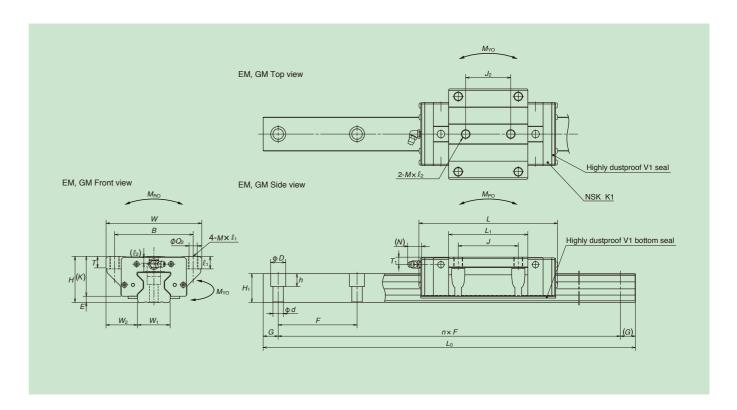


Highly dustproof V1 bottom seal is installed on the bottom face of the slide. Pay attention to possible interference with 'shoulder' set up on the

	RA35	RA45	RA55	RA65
Shoulder height H _{V1}	3	4.5	5.5	9.5
Slide bottom face height E _{V1}	min. 3.7	min. 5.2	min. 6.2	min. 10.2
Slide main body bottom face height E	6.5	8	9	13

		A	Assemb	ly								Slide							
Mode	Model No.				Width ²⁾ Length L			L			Μοι	unting hole				Grease	fitting	1	
IVIOGE	II INO.			W ₂	W	[Standard]	[V1+K1]	[V1]	В	J	J_2	$M \times Pitch \times \ell_1 (\ell_2)$	Q_2	<i>L</i> ₁	K	Т	Holesize	<i>T</i> ₁	N
RA25	EM	36	5	23.5	70	97.5	111.3	101.3	57	45	40	M8×1.25×10(11)	6.8	65.5	31	11	M6×0.75	6	11
	GM EM					115.5	129.3	119.3						83.5 74					
RA30	GM	42	6.5	31	90	110.8 135.4	126.8 151.4	114.8	72	52 4	44	M10×1.5×12(12.5)	8.6	98.6	35.5	11	M6×0.75	7	11
RA35	EM	- 48 ¹⁾ 6.5 33	10 1)65 3	20	100	123.8	140.8	127.8	82	62	52	M10×1.5×13(7)	8.6	83.2	/1 E	12	Meyo 75	8	11
HA35	GM		76.5	33	100	152	169	156	02	62	. 52	10/10/1.5/15(7)	8.6	111.4	41.5	12	M6×0.75	ð	11
RA45	EM	60	¹⁾ 8	37.5	120	154	173.2	159.2	100	80	60	M12×1.75×15(10.5)	10.5	105.4	52	13	Rc1/8	10	14
	GM			07.0	120	190	209.2	195.2	100			W112×1.70×10(10.0)	10.0	141.4	02	10	1101/0	10	
RA55	EM	70	1) 9	43.5	140	184	203.2	189.2	116	95	70	M14×2×18(13)	12.5	128	61	15	Rc1/8	11	14
IIAGG	GM	70	3	40.0	140	234	253.2	239.2	110	30	70	1011472710(10)	12.0	178	01	10	1101/0	' '	14
RA65	EM	90	13	53.5	170	228.4	251.2	236.2	142	110	82	M16×2×24(18.5)	14.6	155.4	77	22	Rc1/8	19	14
HAUS	GM	90	13	55.5	170	302.5	325.3	310.3	142	110	02	1011072724(10.5)	14.0	229.5	" "	22	1101/0	19	14

Notes 1) Height of the roller slide bottom face when bottom seal is installed is the dimension of highly dustproof V1 bottom seal when installed. Please refer to the precaution above. 2) Roller slide length L indicates the following. [V1+K1]: A V1 seal and an NSK K1 on each side of roller slide ends. [V1]: A V1 seal only on each side of roller slide ends.



Highly dustproof V1 seal and V1 bottom seal are not available as a single item for slides.

*For details of the RA series, such as accuracy, preload, grease fitting, etc., refer to NSK Precision Machine Components Catalog CAT. No. E3162 and Roller Guide RA Series Catalog CAT. No. E3328. For any other details, please consult NSK.

unit: mm

			Rail				Basic load rating								
Width	Height	Pitch	Mounting bolt	G	Max.		namic	Static		Stati	c moment	(N·m)		Slide	Rail
vviatri	neigni	PILCII	hole	G	length	[50km]	[100km]	C ₀	MRO	M	I PO	N	1 YO	Silde	Hall
W_1	H ₁	³⁾ F	dxDxh	(Reference)	L_{0max}	C ₅₀ (N)	C ₁₀₀ (N)	(N)		One slide	Two slides	One slide	Two slides	(kg)	(kg/m)
23	24	30	7x11x9	20	3 900	36 000	29 200	72 700	970	760	4 850	760	4 850	0.80	3.4
20	24	(60)	771179	20	3 900	43 500	35 400	92 900	1 240	1 240	7 200	1 240	7 200	1.1	3.4
28	28	40	9x14x12	20	3 900	47 800	38 900	93 500	1 670	1 140	7 100	1 140	7 100	1.3	4.9
20	20	(80)	9/14/12	20	3 900	58 500	47 600	121 000	2 170	1 950	11 500	1 950	11 500	1.7	4.9
34	31	40	9x14x12	20 3 900	65 500	53 300	129 000	2 810	1 800	11 000	1 800	11 000	1.7	6.8	
34	31	(80)	9/14/12	20	3 900	82 900	67 400	175 000	3 810	3 250	17 800	3 250	17 800	2.3	0.0
45	38	52.5	1.40004.7	00.5	0.050	114 000	92 800	229 000	6 180	4 080	24 000	4 080	24 000	3.2	10.0
45	38	(105)	14×20×17	22.5	3 650	143 000	116 000	305 000	8 240	7 150	39 000	7 150	39 000	4.3	10.9
53	40.5	60	1000000	30	0.000	159 000	129 000	330 000	10 200	7 060	41 000	7 060	41 000	5.4	140
55	43.5	(120)	16×23×20	30	3 600	207 000	168 000	462 000	14 300	13 600	72 000	13 600	72 000	7.5	14.6
00		75	1000000	0.5	0.000	259 000	210 000	504 000	19 200	12 700	78 500	12 700	78 500	12.2	00.0
63	55	(150)	18×26×22	35	3 600	355 000	288 000	756 000	28 700	28 600	153 000	28 600	153 000	16.5	22.0

³⁾ Pitch of rail mounting bolt hole F has standard dimensions (without parentheses) and semi-standard dimensions (with parentheses). Please select one of them. If no selection is made, standard dimension is

⁴⁾ The basic load rating complies with ISO standards (ISO 14728-1, 14728-2). C₅₀: the basic dynamic load rating for 50 km rated fatigue life C₁₀₀: the basic dynamic load rating for 100 km rated fatigue life

Dimensions when highly dustproof V1 seal, NSK K1™ lubrication unit and protector are installed

In order to further improve dustproof performance, highly dustproof V1 seal, NSK K1 can be fitted on each end of the slide. The table on the right shows increase of slide length with such additions. Note that friction force also increases.

When a protector is fitted on the outside of a highly dustproof V1 seal, the slide length increases by 1.6 mm (RA25 to RA65) for each protector.

Increase in slide length with dustproof options	Unit: mm
moreage in chae forigat with adotproof options	Offic. Ithiri

Model	NSK K1	Highly dustproof V1 seal	Protector
RA25	2.4	5	1.6
RA30	2.4	6	1.6
RA35	2.4	6.5	1.6
RA45	3	7	1.6
RA55	3	7	1.6
RA65	4	7.5	1.6

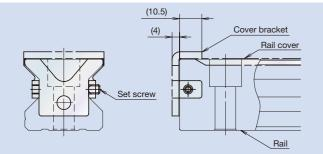
^{*}Dimensional increase by additional sheet of NSK K1 lubrication unit or highly dustproof V1 seal or protector.

Dimensions when rail cover is used

Rail covers are available as optional parts for extreme usage conditions.

The table on the right shows rail height with rail cover

Please consult NSK on the installation method of rail covers.



The end of the rail when rail cover is used

Rail height with rail cover

Unit: mm

Model	Standard height H ₁	With rail cover		
RA25	24	24.2		
RA30	28	28.2		
RA35	31	31.25		
RA45	38	38.3		
RA55	43.5	43.8		
RA65	55	55.3		

Dynamic friction force of seals and NSK K1™ lubrication unit

- •The table below shows indications of dynamic friction force per slide in roller guide.
- Dynamic friction force of standard item is based on the assumption of actual use conditions; the standard specifications of the slide (2 end seals with an inner seal and a bottom seal) and the standard grease (AS2 grease) packed into the slide.
- ·When optional parts are used, dynamic friction force of each part should be added to the dynamic friction force of the standard item (difference with the standard end seal for highly dustproof V1 seal).

Unit: N Dynamic friction force

Model		Dynamic friction force of standard item (with AS2 grease packed in) For standard seal friction force		Highly dustproof V1 seal	Highly dustproof V1 bottom seal	NSK K1
RA25	AN, AL, EM	27	_	6	_	4
	BN, BL, GM	34	5			
DAGO	AN, AL, EM	33	_	8	_	4
RA30	BN, BL, GM	42	5			
RA35	AN, AL, EM	42	0	10	17	5
	BN, BL, GM	53	6		21	
RA45	AN, AL, EM	56	0	15	21	7
	BN, BL, GM	69	8		26	
RA55	AN, AL, EM	80	0	20	25	- 8
	BN, BL, GM	95	8		32	
RA65	AN, EM	120	- 14	O.F.	31	- 8
	BN, GM	138		25	41	

^{*}The table shows increase in the dynamic friction force when two items of each optional part are fitted per slide

Precautions in handling

- ① Maximum operating temperature for roller guide with highly dustproof V1 Seal is 50°C (momentary maximum temperature: 80°C). Do not put it in contact with an organic solvent that removes oil, such as hexane. Do not leave it in kerosene or rust preventive oil that contains kerosene.
- ② In order to insert the cap in to rail mounting bolt hole, use a flat dolly block. Pound the cap gradually until its height become flush with rail top surface. Keeping the rail in a high temperature environment after inserting the caps may cause the caps to sink. Please pay attention.
- 3 Fitting slides to the rail or removing slides from the rail
- In assembly, please avoid removing the slides from the rail wherever possible.
- When removing the slides from the rail, or assembling the slides onto the rail, use the provisional rail supplied as an accessory. This will prevent dents, scratches or falling out as a result of excessive power applied to the slides and seal lips.
- When removing the slides from the rail, or assembling the slides onto the rail using the provisional rail, align the rail and provisional rail in the bottom and side faces, press the end face of the provisional rail against the end face of the rail and move the slides.
- Please use a clean provisional rail. Do not use an provisional rail which has dust or other types of lubricant





With rail cover



With highly dustproof V1 seal



Worldwide Sales Offices P: Phone 対: Head Office

NSK LTD. HEADQUARTERS, TOKYO		MUMBAI	P: +91-22-2838-7787	Spain:	
INDUSTRIAL MACHINERY BUSINESS DIVISION-HEADQUARTE		Indonesia:		NSK SPAIN S.A.	D 04 00 000 000
AUTOMOTIVE BUSINESS DIVISION-HEADQUARTER	RS P: +81-3-3779-7189	PT. NSK INDONESIA		BARCELONA	P: +34-93-289-2763
Africa		JAKARTA	P: +62-21-252-3458	Turkey:	
South Africa:		Korea:		NSK RULMANLARI ORTA DOGU TIC	
NSK SOUTH AFRICA (PTY) LTD.		NSK KOREA CO., LTD.		ISTANBUL	P: +90-216-477-7111
SANDTON	P: +27-11-458-3600	SEOUL	P: +82-2-3287-0300	United Arab Emirates:	
	1.127 11 100 0000	Malaysia:		NSK BEARINGS GULF TRADING CO	-
Aisia and Oceania		NSK BEARINGS (MALAYSIA) SDN.E	BHD.	DUBAI	P: +971-4-804-8207
Australia:		SHAH ALAM ☆	P: +60-3-7803-8859	North and South America	
NSK AUSTRALIA PTY. LTD.		PRAI	P: +60-4-3902275	United Sates of America:	
MELBOURNE ☆	P: +61-3-9765-4400	JOHOR BAHRU	P: +60-7-3546290		IEADOLIADTEDE)
SYDNEY	P: +61-2-9839-2300	IPOH	P: +60-5-2555000	NSK AMERICAS, INC. (AMERICAN H	
BRISBANE	P: +61-7-3347-2600	Philippines:		ANN ARBOR	P: +1-734-913-7500
PERTH	P: +61-8-9256-5000	NSK REPRESENTATIVE OFFICE		NSK CORPORATION	
New Zealand:		MANILA	P: +63-2-893-9543	ANN ARBOR	P: +1-734-913-7500
NSK NEW ZEALAND LTD.			P. +63-2-693-9543	NSK PRECISION AMERICA, INC.	
AUCKLAND	P: +64-9-276-4992	Singapore:		FRANKLIN ☆	P: +1-317-738-5000
China:		NSK INTERNATIONAL (SINGAPORI		SAN JOSE	P: +1-408-944-9400
NSK (SHANGHAI) TRADING CO., LTD	1	SINGAPORE	P: +65-6496-8000	NSK LATIN AMERICA, INC.	
JIANGSU ☆	P: +86-512-5796-3000	NSK SINGAPORE (PRIVATE) LTD.		MIAMI	P: +1-305-477-0605
NSK (CHINA) INVESTMENT CO., LTD		SINGAPORE	P: +65-6496-8000	Canada:	
		Thailand:		NSK CANADA INC.	
JIANGSU	P: +86-512-5796-3000	NSK BEARINGS (THAILAND) CO., L	.TD.	TORONTO ☆	P: +1-905-890-0740
BEIJING	P: +86-10-6590-8161	BANGKOK	P: +66-2320-2555	MONTREAL	P: +1-514-633-1220
TIAN JIN	P: +86-22-8319-5030	Vietnam:		VANCOUVER	P: +1-877-994-6675
CHANGCHUN	P: +86-431-8898-8682	NSK VIETNAM CO., LTD.		Argentina:	F. +1-077-994-0073
SHENYANG	P: +86-24-2334-2868	HANOI	P: +84-24-3955-0159		
DALIAN	P: +86-411-8800-8168	NSK REPRESENTATIVE OFFICE	1.1012100000100	NSK ARGENTINA SRL	B 54 44 4704 5400
NANJING	P: +86-25-8472-6671	HO CHI MINH CITY	P: +84-28-3822-7907	_BUENOS AIRES	P: +54-11-4704-5100
FUZHOU	P: +86-591-8380-1030		1. +04-20-3022-1301	Brazil:	
WUHAN	P: +86-27-8556-9630	Europe		NSK BRASIL LTDA.	
QINGDAO	P: +86-532-5568-3877	United Kingdom:		SUZANO ☆	P: +55-11-4744-2500
GUANGZHOU	P: +86-20-3817-7800	NSK EUROPE LTD. (EUROPEAN HE		BELO HORIZONTE	P: +55-31-3274-2591
CHANGSHA	P: +86-731-8571-3100	MAIDENHEAD	P: +44-1628-509-800	JOINVILLE	P: +55-47-3422-2239
LUOYANG	P: +86-379-6069-6188	NSK UK LTD.		PORTO ALEGRE	P: +55-51-3346-7851
XI'AN	P: +86-29-8765-1896	NEWARK	P: +44-1636-605-123	RECIFE	P: +55-81-3326-3781
CHONGQING	P: +86-23-6806-5310	France:		Peru:	
CHENGDU		NSK FRANCE S.A.S.		NSK PERU S.A.C.	
	P: +86-28-8528-3680	PARIS	P: +33-1-30-57-39-39	LIMA	P: +51-1-493-4385
NSK CHINA SALES CO., LTD.		Germany:	1.100 1 00 07 00 00	Mexico:	1.10114004000
JIANGSU	P: +86-512-5796-3000	NSK DEUTSCHLAND GMBH		NSK RODAMIENTOS MEXICANA, S.	A DE CV
NSK HONG KONG LTD.		DUSSELDORF ☆	P: +49-2102-4810	MEXICO CITY ☆	P: +52-55-3682-2900
HONG KONG ☆	P: +852-2739-9933	STUTTGART		MONTERREY	P: +52-81-8000-7300
SHENZHEN	P: +86-755-25904886		P: +49-711-79082-0	MONTERREY	P: +52-81-8000-7300
Taiwan:		WOLFSBURG	P: +49-5361-27647-10		
TAIWAN NSK PRECISION CO., LTD.		Italy:			
TAIPEI ☆	P: +886-2-2509-3305	NSK ITALIA S.P.A.			
TAICHUNG	P: +886-4-2708-3393	MILANO	P: +39-299-5191		
TAINAN	P: +886-6-505-5861	Netherlands:			
TAIWAN NSK TECHNOLOGY CO., LT		NSK EUROPEAN DISTRIBUTION C	ENTRE B.V.		
TAIPEI ☆	P: +886-2-2509-3305	TILBURG	P: +31-13-4647647		
TAICHUNG	P: +886-4-2358-2945	Poland:			
		NSK REPRESENTATIVE OFFICE			
TAINAN	P: +886-6-505-5861	WARSAW	P: +48-22-645-1525		
India:		Russia:	1. 740-22-040-1020	<	As of February 2018>
NSK INDIA SALES CO.PVT.LTD.		NSK POLSKA SP. Z O.O.			•
CHENNAI ☆	P: +91-44-2847-9600		D 7 910 000 5071	For the latest information, please re-	fer to the NSK website
DELHI	P: +91-124-4838000	SAINT-PETERSBURG	P: +7-812-332-5071	•	
					www.nsk.com

NSK Ltd. has a basic policy not to export any products or technology designated as controlled items by export-related laws. When exporting the products in this brochure, the laws of the exporting country must be observed. Specifications are subject to change without notice and without any obligation on the part of the manufacturer. Every care has been taken to ensure the accuracy of the data contained in this brochure, but no liability can be accepted for any loss or damage suffered through errors or omissions. We will gratefully acknowledge any additions or corrections.

For more information about NSK products, please contact: -

